International Journal of Management, IT & Engineering

Vol. 8 Issue 2, February 2018,

ISSN: 2249-0558 Impact Factor: 7.119

Journal Homepage: http://www.ijmra.us, Email: editorijmie@gmail.com

Double-Blind Peer Reviewed Refereed Open Access International Journal - Included in the International Serial Directories Indexed & Listed at: Ulrich's Periodicals Directory ©, U.S.A., Open J-Gage as well as in Cabell's

Directories of Publishing Opportunities, U.S.A

IMPACT OF BILATERAL TRADE BETWEEN INDIA AND CHINA ON ECONOMIC GROWTH OF INDIA

Dipika Sahu*

Abstract

India and China are the two fastest growing economies of the world. Both the economies have grown in the post-reform through economic liberalisation which has enabled them to increase external linkage with rest of the world. India's trade relation with China dates back to ancient times, but it began to change in the 1980s with the opening of both the economies. India has emerged as one of the top ten trading partners of China whereas China has become one of the top

three trading partners of India in the recent years.

China has moved from a Soviet-style centrally-planned to a market-based economy. It has emerged as a rapid and socially developed country since the market reforms of 1978, while India is developing into an open-market economy.

is developing into an open-market economy.

This paper is an attempt to find out the impact of bilateral trade between Indian and China on India's Gross Domestic Product (GDP) growth. This paper examines India's percentage growth of export-import to and from China from the year 1996 to 2017.

The main aim of the study was to find out how Indio-China trade relation has made an impact on India's GDP. The result shows that, India's export to China could contribute only 14% to India's

GDP growth. This indicates that the bilateral trade between India and China could not contribute

significantly to India's GDP growth during the period of study. The study concludes that India's

export to China could contribute 14% to India's GDP growth while import from China could

contribute only 11.5% to the GDP growth of India.

Keywords: India, China, Bilateral trade, GDP, Economic Growth

*Guest Assistant Professor, Dr. Bhim Rao Ambedkar College, University of Delhi, Delhi

Introduction:

India-China relations, also known as Indo-China relations, refer to the bilateral relationship

between the People's Republic of China (PRC) and the Republic of India. Historically, the

cultural and economic relation between India and China dates back to ancient times, but the

modern relationship began in 1950 when India was among the first countries to end formal ties

with the Republic of China (Taiwan) and recognize the PRC as the legitimate government

of Mainland China (Kumar, 2017).

China and India are two major countries in the global population contributing 37% to the world's

population and 6.4% worth of world output and income at current prices and exchange rates

(IMC- Economic Research & Training Foundation, 2017).

Trade relationship between India and China began to change in the 1980s with the opening of

both the economies (Virmani, 2016). Development in political and financial matter has increased

the significance of India-China bilateral relationship.

Regardless of the strong economic ties, many geo-political issues have impacted the economic

relations of the two countries. Bilateral trade between India and China was very little till 1990,

but the trade relationship took a paradigm shift with the start of globalization in 1990s.

Particularly, China's joining of The World Trade Organisation (WTO) has totally changed the

economic and trade environment of China with its trading partners. The World Trade

Organization in cooperation with the governments of several countries has worked to lift trade

barriers and bring about a better economic environment (Surendar & Mishra, 2014)

In February 2012, it was reported that bilateral trade between India and China will reach US\$100

billion by 2015. It recorded a bilateral trade of US\$73 billion in 2011, making China the largest

trade partner of India. However, it slipped down to US\$66 billion in 2012 (Prasad, 2015).

The growth of bilateral trade between India and China in the last few years has paved the way in

setting up Indian enterprises in China either as representative offices, wholly owned foreign

enterprise (WOFE) or joint ventures with Chinese companies which are into manufacturing of

pharmaceuticals, wind energy etc. To name a few, Dr. Reddy's laboratories, Infosys, Wipro,

Reliance Industries etc. are some of the prominent Indian companies in China. Similarly, more

than 100 Chinese companies have started its operations in India, which includes Huawei

Technologies, Haier, Harbin electric, Sany Heavy Industry Ltd. etc. (Embassy of India, Beijing,

2017).

Literature review:

Singh and Santpal (2014) in their paper "A Comparative study of India-China Bilateral trade"

tries to study the changes in India's balance of trade in relation to total imports or export to

China. The study concluded that the bilateral trade between these two countries was

unfavourable to India.

Wani and Dhami (2013) in their paper "Indo-China Trade: Intensity and Potential for Future

Trade" attempts to identify how the bilateral trade between India and China helps in growing

their partnership for their mutual benefit in the coming time. The trends in the growth rate of

China–India trade shows a huge potential focused on their political achievements.

Kumari and Malhotra (2014) in their paper "Trade-led growth In India and China: A comparative

Analysis" tries to find out the impact of export-import growth on economic growth of both India

and China. The study concludes that China performed better as compared to India, the reasons

being the reforms speed, policy implementation and the nature of political governance.

Suresh (2012) in his paper "Exchange Rate Impact on Bilateral Trade between India and China"

tries to find how Chinese Renminbi (RMB) impacts India's trade with China. The findings hold

that appreciation in RMB will impact India's trade, mainly with higher elasticity for imports.

Kowalski (2008) in his working paper "China and India: A Tale of Two Trade Integration

Approaches" compares the key features of the trade integration processes and the economic

outcomes in China and India. It reveals that Chinese reforms regarding manufacturing trade is

likely to be one of the key reasons for China's better economic performance. On the other hand,

India has gone a long way in tariff reduction on non-agricultural products but due to moderate

protection the manufacturing sector is likely to face hurdles.

Kumari (2014) in her paper "India's foreign trade with China with special reference to

agricultural commodities" tries to study mainly the changes in India's trade relation with China

since the liberalisation of its trade. The study concludes that the liberalisation of trade has a

positive effect on India's relation with the Chinese Government. The emergence of external

sector has helped both the countries to improve their growth during the last two decades.

Siddiqui and Alam (2017) in their paper attempt to find out India and China's trade pattern from

2005-2016 and also attempt to examine the proportion of Chinese electronic toys in India. The

study concludes that the introduction of economic reforms and liberalisation benefitted both the

countries in integrating with the world economy and attaining higher growth. Indian markets are

flooded with Chinese toys, which are giving a tough competition to the domestic producer of

Indian toy industry.

Dimaranan, Ianchovichina and Martinr (2007) in their working paper "China, India, and the

Future of the World Economy: Fierce Competition or Shared Growth?" tries to understand the

implications of India and China's growth for other developing countries.

Bussiere and Mehl (2008) in their working paper "China's and India's roles in Global trade and

Finance: Twin titans for the New Millennium?" tries to compare some of the major aspects of

China's and India's roles in international trade and finance using estimates from a gravity model

to measure the overall degree of their trade intensity and the depth of their bilateral relations, and

also tries to find the measures of revealed comparative advantages and economic distance. The

four main findings are- First, taking into consideration the trade in goods, the overall degree of

China's trade intensity is higher than fundamentals would suggest, whereas the converse is true

for India. Second, Chinese export goods seem to compete with mature economies goods, while

Indian exports remain more low-tech. Third, China's export of goods and services tend to

complement each other, while exports of services tend to complement its exports of goods,

whereas, India's exports are increasing mainly in deregulated sectors such as IT-related services.

And finally, India and China plays an important role in the global trade

Svensson (2012) in his thesis "Sino-Indian Relations: Complex Challenges in a Complex

Relationship" aims to understand the role of trade and cooperation in moving the attention away

from security-related issues to a more positive direction. The study concludes that although trade

and cooperation has played a major role in stabilizing India-China relationship, it could not be

accepted as the main factor preventing any security issue being raised or moving attention from

security related issues to a more positive direction.

Objectives of the study:

1. To show the overview of Indo-China bilateral trade

2. To see the relationship of Export to China on India's GDP growth

3. To see the relationship of Import from China on India's GDP growth

Overview of Indo-China bilateral trade:

China has emerged as a rapid and socially developed country since the market reforms of 1978.

It has moved from a Soviet-style centrally-planned to a market-based economy which is playing

a major role in the global economy.

China has been able to maintain a sharp increase in its export since mid-2000s and has become

world's largest exporter in 2010 and the largest trading nation in 2013 (Factbook, 2017). Speedy

progress of China is evident from the information, that in 1990, it was the 14th largest exporter

with export at US \$ 62 billion i.e., around 1.8 per cent of world export. Further in the recent

years it has become world's seventh largest exporter with around 3.9 per cent of world exports.

Correspondingly, if we look at the merchandise imports side of China, it became the second

largest importer in the world in 2009 (Suresh, 2012).

Measured on the basis of purchasing power parity (PPP), China overtook US and stood as the

second-largest economy in the world, although in per capita terms the country is still poor. China

has achieved GDP growth averaging nearly 10 annually, and has been able to lift 1.3 billion

people out of poverty successfully. Even though China's GDP growth has gradually slowed since 2012, it is still impressive by current global standards (World Bank, 2017).

India is developing into an open-market economy, yet traces of its earlier autarkic policies remain (Central Intelligence Agency, 2017). Almost half of the population of India is engaged in agriculture sector which contributes around 17.4% to GDP in 2014. However, service sector contributes the major part of GDP which is around 57.9%, while the industrial sector contributes 24.2% to GDP (Statistics Times, 2017).

India's GDP averaged nearly 7% annually from 1997 to 2016 after undertaking Economic liberalization measures in early 1990s which included industrial deregulation, privatization of state-owned enterprises, and reduction in controls on foreign trade and investment. However, the growth rate slowed in 2011 as a result of high inflation, high interest rates and scepticism of investors about the government's economic reforms. Eventually, this macroeconomic imbalance resulted into a sharp depreciation of the rupee (Central Intelligence Agency, 2017).

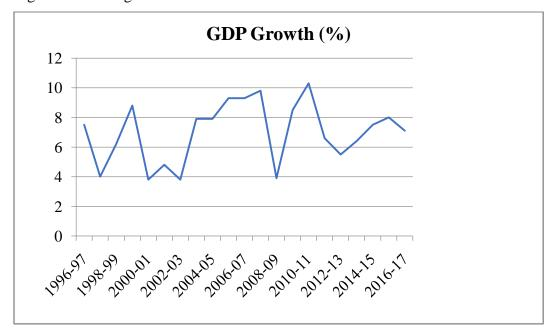


Figure 1: GDP growth 1996-2017

Source: World Bank Database

From figure 1, it is evident that India has been experiencing a fluctuating trend in the annual GDP growth. The growth rate recorded in the year 1996-97 which had a sharp decline in 1998-99 recording only 4% growth rate. Due to global meltdown, the growth rate of India dropped down to 3.9% in the year 2008-09 (Ministry of Commerce and Industry, 2017). The highest growth rate recorded was in the year 2010-11 which was 10.3%. China has become India's largest trading partner in the last few years with a bilateral trade at \$71.5 billion in 2017, but it is heavily leaned in favour of China. India's import from China recorded at \$61.3 billion, while its exports to China were recorded at \$10.2 billion only (The Economic Times, 2017).

India has already been the top trading partner of China in the recent time. The bilateral trade between these two countries is considered to be one of the most significant bilateral relations in the modern global scenario and the same is expected to continue in the coming years (Naidu & Kumar, 2013).

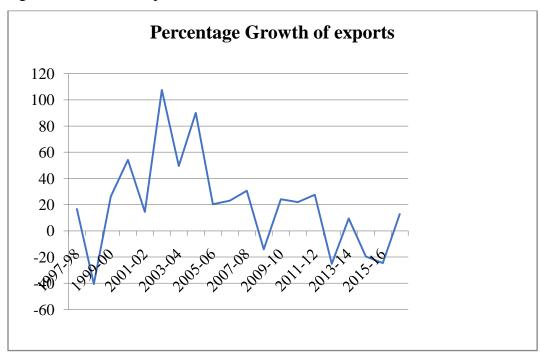


Figure 2: Growth of export 1997-2017

Source: Ministry of Commerce and Industry, Department of Commerce, Government of India

From figure 2, it can be seen that India's Export to China dropped down from 16.78% in the year 1997-98 to -40.5% in the year 1999-00. The figure shows a fluctuating but a positive trend in export growth till the year 2007-08, but recorded a negative growth in the year 2008-09, 2012-13, 2014-15 and 2015-16 with growth rates of -13.96%, -25.12%, -19.5% and -24.5% respectively.

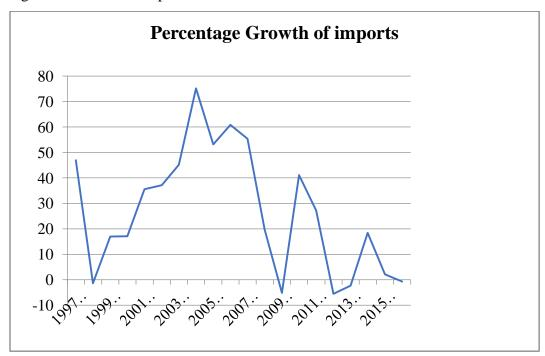


Figure 3: Growth of Import 1997-2017

Source: Ministry of Commerce and Industry, Department of Commerce, Government of India Figure 3 shows a sharp decline in the growth of imports from 46.92% in the year 1997-98 to a negative growth of -1.38% in the year 1999-00. It experienced an upward sloping trend in import growth till the year 2008-09, and thereafter the trend declined and recorded a negative growth of -5.15% in the year 2009-10. It then mounted to 41.06% in the year 2010-11 again recorded a negative growth of -5.54%, -2.32 and -0.69% in the year 2012-13, 2013-14 and 2016-17 respectively.

Data Analysis and Interpretation:

Variables of the study:

The variables of the study used are Export to China (Ex), Import from China (IM) and Gross Domestic Product growth rate (GDP). The export, import and GDP growth has been converted into log to reduce the skewness of the distribution.

Table 1: Variables used in the study (Amount in US Dollar)

	Export to	Import from	GDP
Year	China	China	Growth (%)
1996-97	614.8	756.91	7.5
1997-98	717.95	1112.05	4
1998-99	427.16	1,096.71	6.2
1999-00	539.04	1,282.89	8.8
2000-01	831.3	1,502.20	3.8
2001-02	951.95	2,036.39	4.8
2002-03	1,975.48	2,792.04	3.8
2003-04	2,955.08	4,053.21	7.9
2004-05	5,615.88	7,097.98	7.9
2005-06	6,759.10	10,868.05	9.3
2006-07	8,321.86	17,475.03	9.3
2007-08	10,871.34	27,146.41	9.8
2008-09	9,353.50	32,497.02	3.9
2009-10	11,617.88	30,824.02	8.5
2010-11	14,168.86	43,479.76	10.3
2011-12	18,076.55	55,313.58	6.6
2012-13	13,534.88	52,248.33	5.5
2013-14	14,824.36	51,034.62	6.4
2014-15	11,934.25	60,413.17	7.5
2015-16	9,010.35	61,706.83	8
2016-17	10,171.18	61,281.57	7.1

Source: Ministry of Commerce and Industry, Department of Commerce, Government of India; World Bank Database

Research Methodology:

The study used Simple linear regression to show the relationship between two variables by producing an equation for a straight line of the form y = a + bx, where independent variable (x) is used to predict the dependent variable (y).

Results of the study:

To examine the relationship of export to and import from China and India's GDP growth, simple linear regression has been run.

Table 2: Regression result of export to China on India's GDP growth

Summary						
R	R Square	Adjusted R Square	Std. Error of the Estimate			
.375	0.14	0.095	0.3119			

Predictors: (Constant), Ln_EX

Dependent Variable: Ln_GDP

Source: SPSS output

The above table the R value denotes the correlation between the export growth and the GDP growth. It shows a correlation of 0.375 which signifies a positive but not so strong correlation between export growth and the GDP growth.

The R² value denotes how much proportion of variation in GDP growth, can be explained by the exports. Only 14% can be explained in this model, which means that GDP growth is being affected by growth in export only by 14%.

Table 3: Regression result of import from China on India's GDP growth

Summary			
R	R Square	Adjusted R Square	Std. Error of the Estimate
.339	0.115	0.068	0.3165

Predictors: (Constant), Ln_IM

Dependent Variable: Ln_GDP

Source: SPSS output

The above table the R value denotes the correlation between the import growth and the GDP

growth. It shows a correlation of 0.339 which signifies a positive but not so strong correlation

between import growth and the GDP growth.

The R² value denotes how much proportion of variation in GDP growth, can be explained by the

growth rate of export. Only 11.5% can be explained in this model, which means that GDP

growth is being affected by growth in import only by 11.5%.

Conclusion:

The main aim of the study was to find out how Indio-China trade relation has made an impact on

India's GDP. The result shows that, India's export to China could contribute only 14% to India's

GDP growth. On the other hand, India's import from China could contribute only 11.5% to

India's GDP growth. This means that the rest of the variation in GDP growth rate of India might

have been affected by factors such as Foreign Direct investment (FDI), Net Foreign Institutional

Investor (FII) equity etc.(Jain, Nair & Jain, 2015).

References:

[1] Bussiere, M. & Mehl, A. (2008). China's and India's roles in global trade and finance: Twin

Titans for the new Millennium? (Occasional paper series no. 80). Retrieved from

https://www.ecb.europa.eu/pub/pdf/scpops/ecbocp80.pdf?0e161b75d8feacd4b2d99ccd8eadd156

[2] Central Intelligence Agency. (2017). Retrieved from

https://www.cia.gov/library/publications/the-world-factbook/geos/in.html

[3] Dimaranan, B., Ianchovichina, E. & Martinr, W. (2007). China, India, and the Future of the

World Economy: Fierce Competition or Shared Growth? (Policy Research Working Paper No.

4304). Retrieved from

http://citeseerx.ist.psu.edu/viewdoc/download?doi=10.1.1.550.1508&rep=rep1&type=pdf

[4] Embassy of India, Beijing. (2017). Retrieved from http://indianembassybeijing.in/economic-

and-trade-relation.php

- [5] Factbook. (2017). Retrieved from https://www.cia.gov/library/publications/the-world-factbook/geos/ch.html
- [6] Goyal, M. (2017, July 16). How China beats India hollow in trade and dominates Indian homes, markets and economy. *The Economic Times*. Retrieved from https://economictimes.indiatimes.com/news/economy/foreign-trade/china-dominates-indian-homes-markets-and-economy-as-trade-deficit-widens/articleshow/59611452.cms
- [7] IMC- Economic Research & Training Foundation. (2017). *India-China Trade Relation*. Retrieved from http://www.imcnet.org/cms/public/content/ertf_thoughtpaper/2.%20India-China%20Trade%20Relation.pdf
- [8] Jain, D., Nair, K. & Jain, V. (2015). Factors Affecting GDP (Manufacturing, Services, Industry): An Indian Perspective. *Annual Research Journal of Symbiosis Centre for Management Studies, Pune, 3, 38-56.* Retrieved from https://scmspune.ac.in/chapter/Chapter%203.pdf
- [9] Kumari, D. (2014). Trade-Led Growth in India and China: A Comparative Analysis. *Journal of International and Global Economic Studies*, 7(2), 68-88. Retrieved from http://www2.southeastern.edu/orgs/econjournal/index_files/JIGES%20DEC%202014%20MAL
 HOTRA%20KUMARI%201-31-2015.pdf
- [10] Kumari, N. (2014). India's foreign trade with China with special reference to agricultural comodities. Abhinav National monthly refereed journal of research in Commerce & Management, Volume 3, Issue 9, 40-49. Retrieved from http://www.academia.edu/8460522/INDIA_S_FOREIGN_TRADE_WITH_CHINA_WITH_SPECIAL_REFERENCE_TO_AGRICULTURAL_COMMODITIES
- [11] Kowalski, P. (2008). *China and India: A Tale of Two Trade Integration Approaches*. (Working Paper No. 221). Retrieved from http://icrier.org/pdf/Working_Paper_221.pdf
- [12] Ministry of Commerce and Industry. (2017). 2009-2010 annual report of Ministry of Commerce and Industry. Retrieved from http://commerce.nic.in/publications/anualreport_chapter3-2009-10.asp
- [13] Naidu, V.B., & Kumar, P.S. (2013). An Analysis of Trade Relations between India-China. GRA-Global Research Analysis, Volume 2, Issue 4, 40-41. Retrieved from https://www.worldwidejournals.com/global-journal-for-research-analysis-GJRA/file.php?val=April 2013_1366801237_27983_15.pdf

- [14] Prasad, K. & K, S. R. (2015). India-China Trade Relations: Recent Scenario. *International Journal of Academic Research*, *Volume 2*, *Issue 4*(1), 34-40. Retrieved from http://ijar.org.in/stuff/issues/v2-i4(1)/v2-i4(1)-a005.pdf
- [15] Siddiqui, S. & Alam, A. (2017). A Comparative Study of Indo-China Trade with Special Reference to (Chinese Toys in Indian Market). *International Journal on Future Revolution in Computer Science & Communication Engineering, Volume 3, Issue 8, 24-31.* Retrieved from http://www.ijfrcsce.org/download/browse/Volume_3/August_17_Volume_3_Issue_8/150286505 3_16-08-2017.pdf
- [16] Singh, J. & Santpal. (2014). A Comparative study of India-China Bilateral trade. *International Journal of Commerce, Business and Management, Volume 3, No. 2, 269-279*. Retrieved from http://www.iracst.org/ijcbm/papers/vol3no22014/4vol3no2.pdf
- [17] Singh, S., & Mishra, R.C. (2014). A Study of India's Trade Relations with China in WTO Era. *International Journal of Asian Business and Information Management*, *5*(1), 46-58. Retrieved from file:///C:/Users/Dipika/Desktop/Papers/INDO-CHINA/A-Study-of-India's-Trade-Relations-with-China-in-WTO-Era.pdf
- [18] Statistics Times. (2017). Retrieved from http://statisticstimes.com/economy/sectorwise-gdp-contribution-of-india.php
- [19] Stats tutor (2017). Retrieved from https://www.sheffield.ac.uk/polopoly_fs/1.531434!/file/MASH_simple_linear_regression_SPSS.
- [20] Suresh, A. (2012). Exchange Rate Impact on Bilateral Trade between India and China. *Journal of Finance, Accounting and Management, 3(2), 15-41*. Retrieved from http://www.gsmi-ijgb.com/documents/v3%20n2%20jfam%20p02%20-anli%20suresh%20-exchange%20rate%20impact%20on%20bilateral%20trade.pdf
- [21] Svensson, J. (2012). Sino-Indian Relations: Complex Challenges in a Complex Relationship (Unpublished Thesis, Halmstad University, Sweden). Retrieved from http://www.diva-portal.org/smash/get/diva2:543006/FULLTEXT01.pdf
- [22] Virmani, A. (2006). India-China economic cooperation. In J. Aziz, S. Dunaway & E. Prasad China (Eds), *India learning from each other: Reforms and Policies for Sustained Growth*. Washington, D.C.: International Monetary Fund. Retrieved from http://prasad.aem.cornell.edu/doc/books/ChinaandIndiaFullDocument.pdf#page=283

[23] Wani, N. & Dhami, J. (2013). Indo-China Trade: Intensity and Potential for Future Trade. International journal of enhanced research in educational development, Volume 1, Issue 1, 1-4. Retrieved from http://www.erpublications.com/uploaded_files/download/download_06_03_2013_22_29_25.pdf [24] World Bank. (2017).Retrieved from http://databank.worldbank.org/data/reports.aspx?Code=NY.GDP.MKTP.KD.ZG&id=1ff4a498& report_name=Popular-Indicators&populartype=series&ispopular=y [25] World (2017).Retrieved Bank. from http://www.worldbank.org/en/country/china/overview